

Welcome to The Reading Place!

Fun with Reading

Come to the wise old baobab tree And sit by its side, where the shade is free. Our mighty green tree grew from a seed, (You'll grow the same way as you learn to read.) In the very beginning, some things might seem slow, But lots of great words you will soon come to know. Reading will make your confidence strong, And your love for good books will be lifelong. So, come along now; you'll soon be a reader. (You'll quickly find out that you're also a leader.) Come gather 'round this fine Reading Place. Begin with a smile and a bright, happy face! We'll make this time count (and have lots of fun, too). Everyone here is so proud of you! I will be here to help you and guide -So, let's read together now - side-by-side.

~ Victoria Beck

Blending Sounds with Short "a"



For Use with Reading Expedition 9

The Tour Guide says...



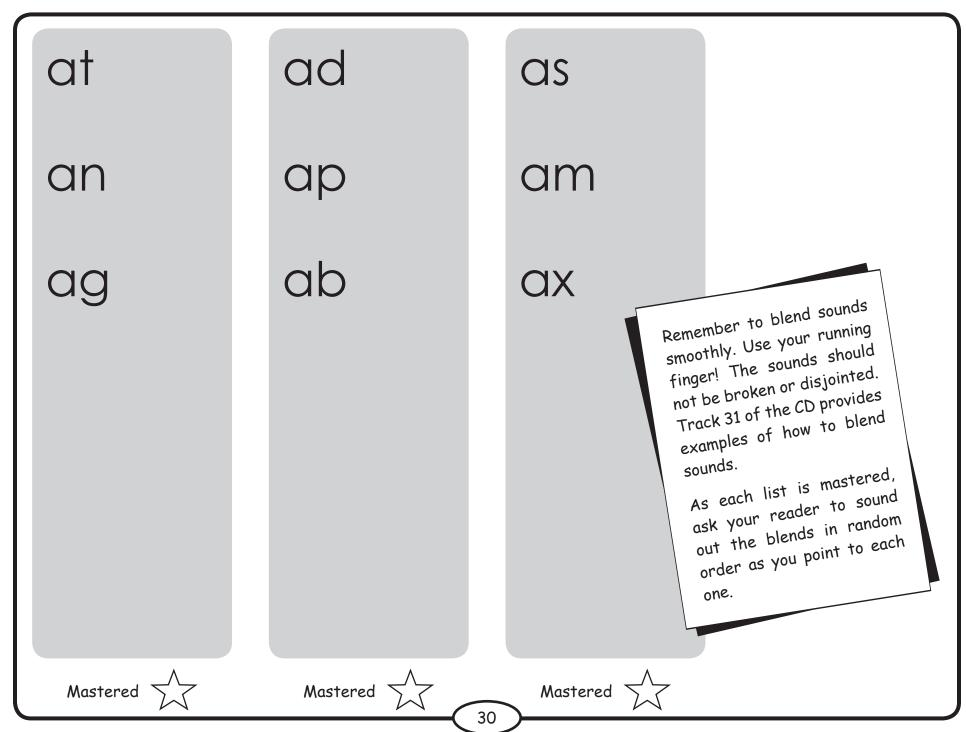
You know the letters - every one!

Learning can be so much fun!

A job well done - right from the start.

I can tell that <u>YOU</u> are smart!

Short "a" says "aaah". Keep listening to Audio Guide Lessons 1, 2, 3 and 4!



Blending Sounds with Short "e"



For Use with Reading Expedition 10

The Tour Guide says...



Come along and blend some sounds!

Soon, you'll read by leaps and bounds!

Six "e" sounds for you to know,

Get ready, set...now, let's go!

What does the short "e" say? "eh". Audio Guide Lesson 5 will help you blend!

en es Before you begin, it may be helpful to cover up the "e" in each of these blends and review the sound of each et em consonant. Then, blend the sound of the short "e" ("eh") with each consonant sound, making sure that the new, blended sound is smooth and continuous. Mastered \ Mastered > 32

Blending Sounds with Short ";"



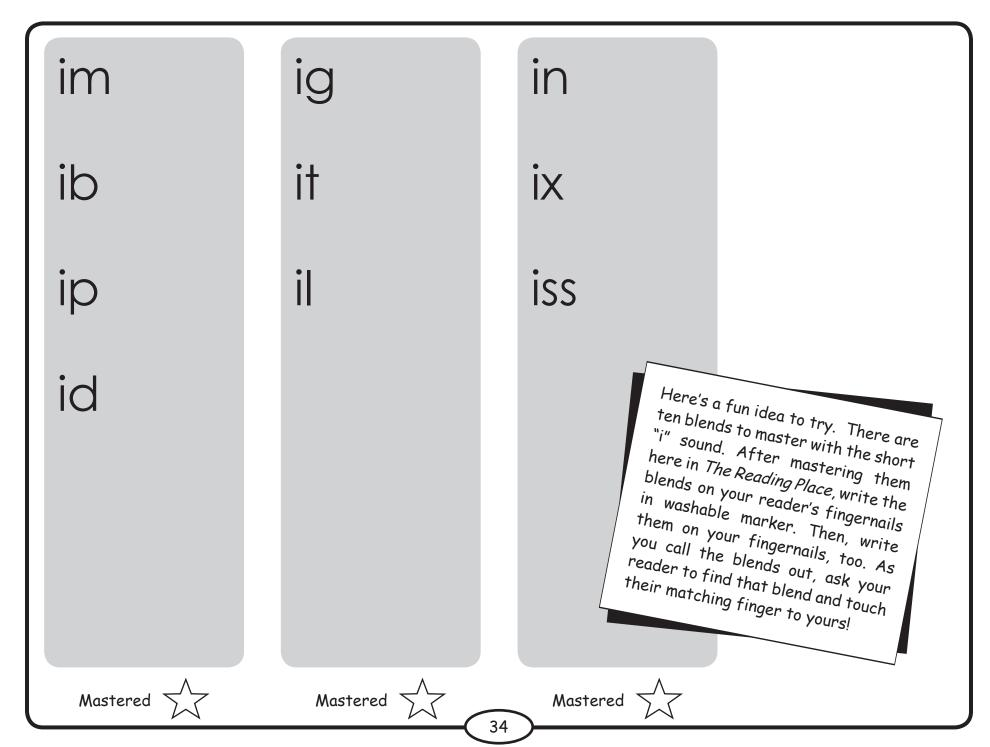
For Use with Reading Expedition 11

The Tour Guide says...



Come and sit - pull up a chair, Let's get ready; let's prepare! Keep your blending finger flowing, Turn the page and let's get going!

The sound of the short "i" is "ih".



Blending Sounds with Short "o"



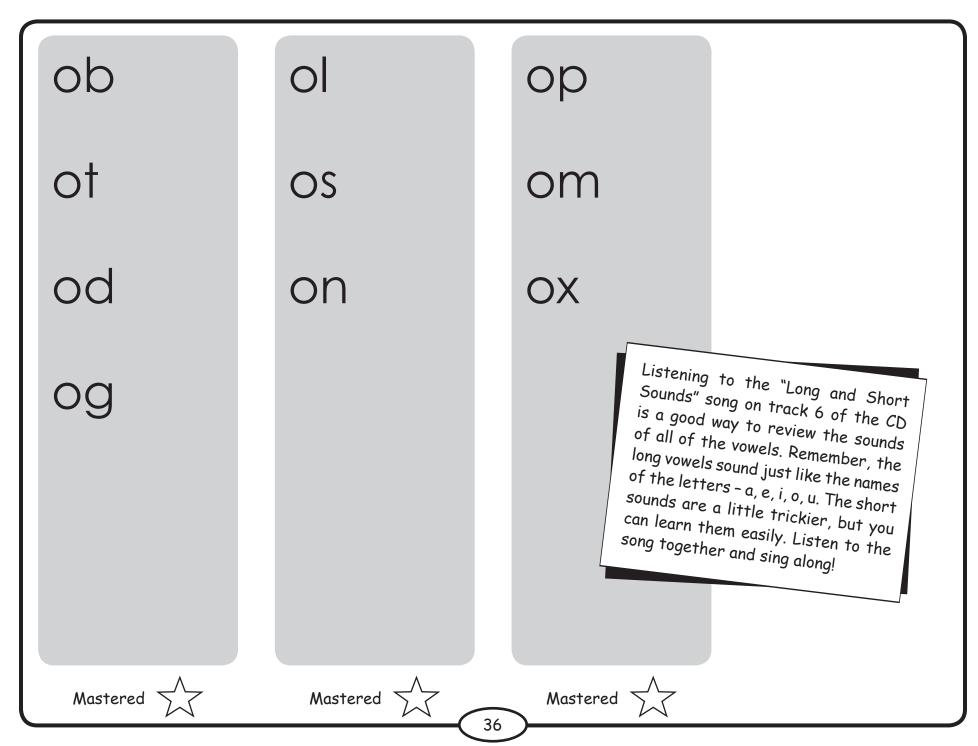
For Use with Reading Expedition 12

The Tour Guide says...



Once you've learned to smoothly blend
Your reading skills will have no end!
Try these "o" sounds - concentrate!
You're doing well! You're doing great!

What does short "o" say? It says the sound heard in <u>ost</u>rich! Listen to the sound demonstrated for you in Audio Guide Lesson 4.



Blending Sounds with Short "u"



For Use with Reading Expedition
13

The Tour Guide says...



Look how far you have progressed!

Who would have known? Who would have guessed?

One more blending group to go...

Then your skills will grow and grow!

(You're a star!)

The sound of short "u" is "uh".

